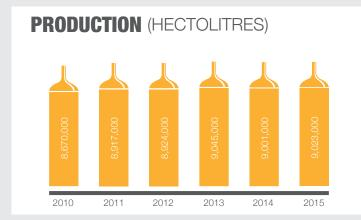
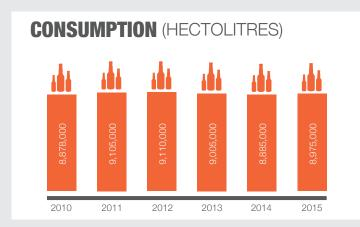
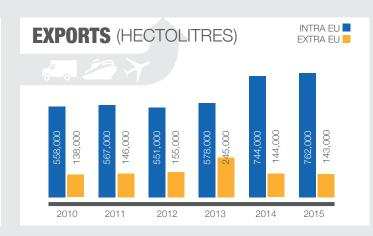
KEY FIGURES 2015AUSTRIA











CONSUMPTION
ON-TRADE VS OFF-TRADE
28% | 72%





CONSUMPTIONPER CAPITA

105 LITRES / YEAR



