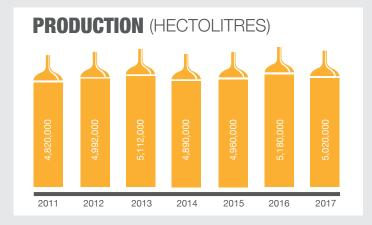
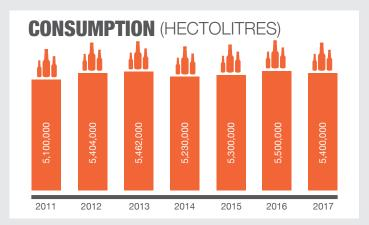
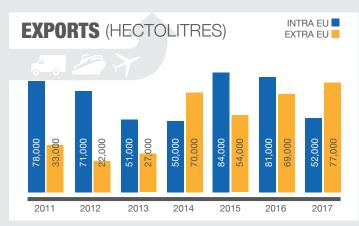
## **KEY FIGURES 2017**BULGARIA











CONSUMPTION
ON-TRADE VS OFF-TRADE
20% 80%





**CONSUMPTION**PER CAPITA

74 LITRES / YEAR



