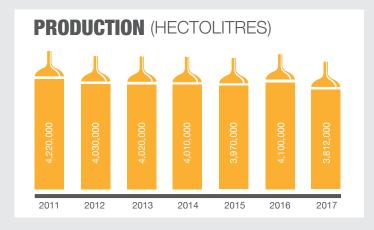
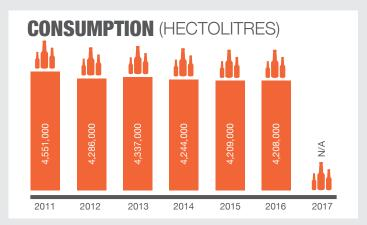
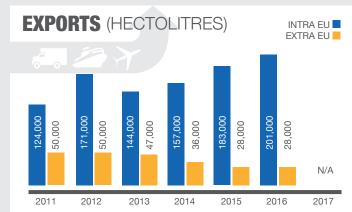
## **KEY FIGURES 2017**











CONSUMPTION
ON-TRADE VS OFF-TRADE
N/A% N/A%





**CONSUMPTION**PER CAPITA

**N/A** LITRES / YEAR



