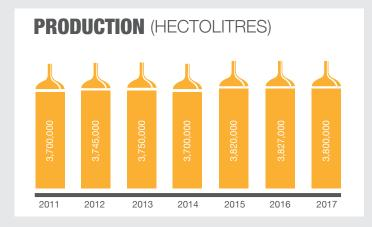
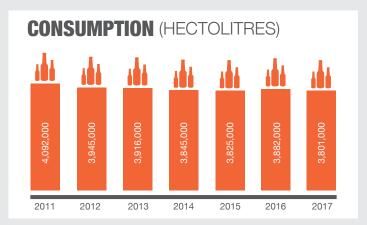
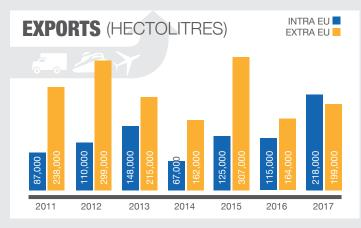
## **KEY FIGURES 2017**GREECE\*











CONSUMPTION
ON-TRADE VS OFF-TRADE
59% | 41%





**CONSUMPTION**PER CAPITA

**35** LITRES / YEAR



